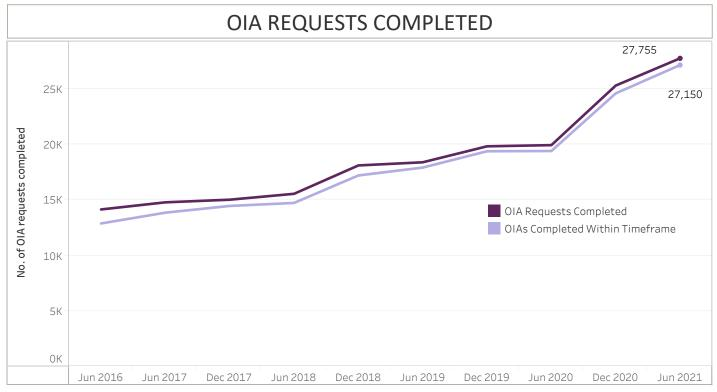
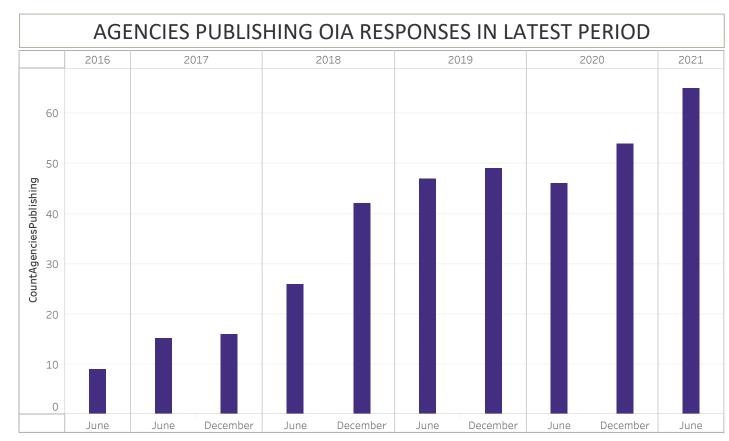
OIA STATISTICS SUMMARY

January - June 2021

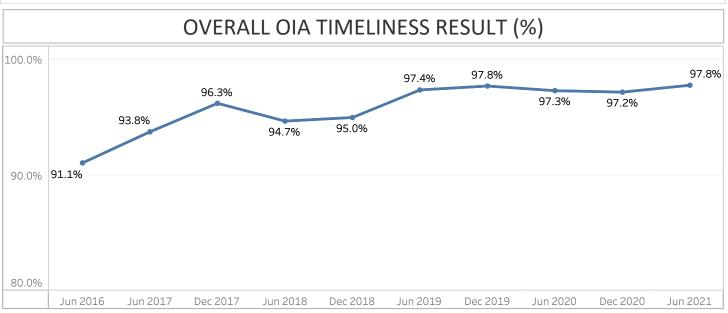


Note: The first two OIA collections covered an annual period (July 2015 to June 2016 and July 2016 to June 2017). The graph above shows a six month cut of the annual information for comparability purposes.



HIGH LEVEL RESULTS

- 27,755 OIA requests were completed in the six months to June 2021.
- 27,150 (97.8%) OIA requests were completed within legislated timeframes.
- 1,943 OIA responses were published during the six months to June 2021.
- New Zealand Police and New Zealand Defence Force are reported separately.



OIA TIMELINESS RESULT (%) BY AGENCY TYPE										
Agency Type	June 2016	June 2017	December 2017	June 2018	December 2018	June 2019	December 2019	June 2020	December 2020	June 2021
Public Service Departments	90.9%	93.2%	94.6%	96.1%	97.1%	97.3%	97.7%	96.2%	96.0%	96.9%
Statutory Crown entities - District Health Boards (DHB)	79.7%	85.2%	95.9%	90.7%	93.7%	94.1%	96.3%	92.5%	88.5%	90.4%
Other Crown Entities	94.9%	96.6%	98.3%	94.1%	92.6%	98.3%	98.2%	99.2%	99.5%	99.4%
OVERALL OIA TIMELINESS RESULT (%)	91.1%	93.7%	96.3%	94.7%	95.0%	97.4%	97.8%	97.3%	97.2%	97.8%

Note: The first two OIA collections covered an annual period (July 2015 to June 2016 and July 2016 to June 2017). The graph and table above show a six month cut of the annual information for comparability purposes.